California State University-Monterey Bay CIRP Freshman Survey 2016 Results

First-time, Full-time Freshmen

California State University-Monterey Bay N=494

Public 4yr Colleges-low selectivity N=12,317

Higher Education Research Institute, University of California at Los Angeles

The CIRP Freshman Survey (TFS) collects important information on what your incoming students are like before they experience college. Key sections of the survey examine:

- College admissions decisions
- Financing college
- High school experiences and behaviors
- Knowledge, skills and abilities
- Expectations for college-major and career
- Expectations for college life



Table of Contents

Demographics

Sex & Race/Ethnicity Distance from Home

College Admissions Decisions

College Applications Accepted/Attending First Choice Reasons for Attending College Reasons for Attending *This* College

Financing College

<u>Funding Sources</u> <u>Financial Aid</u> <u>Ability to Finance Education</u>

High School Experiences

Academic Preparation Habits of Mind Pluralistic Orientation Academic Self-Concept Civic Engagement Health and Wellness <u>College Preparation</u> <u>Summer Bridge Program</u> <u>Science/Research Self-Efficacy</u>

Expectations for College: Major and Career Intended Major Pre-Med or Pre-Law Intended Career Time-to-Degree Degree Aspirations

Expectations for College Life Engagement

Academic Behaviors Student Mobility



A Note about CIRP Constructs

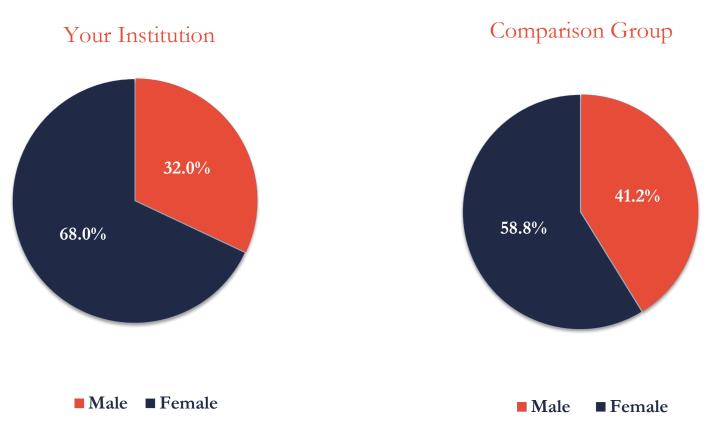
We use the CIRP Constructs throughout this PowerPoint to help summarize important information about your students from the TFS.

Constructs statistically aggregate the results from CIRP questions that tap into key aspects of the college experience. They focus on student traits and institutional practices contributing to students' academic and social development.



Demographics

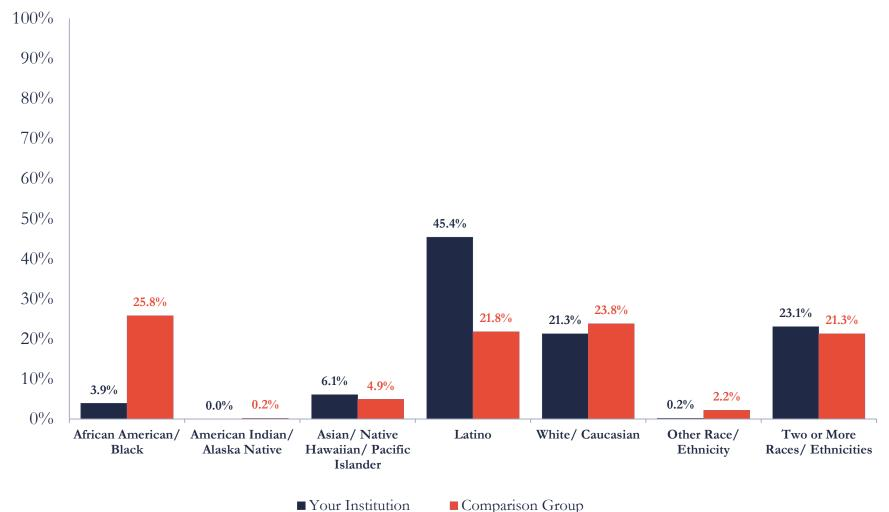
SEX





Demographics

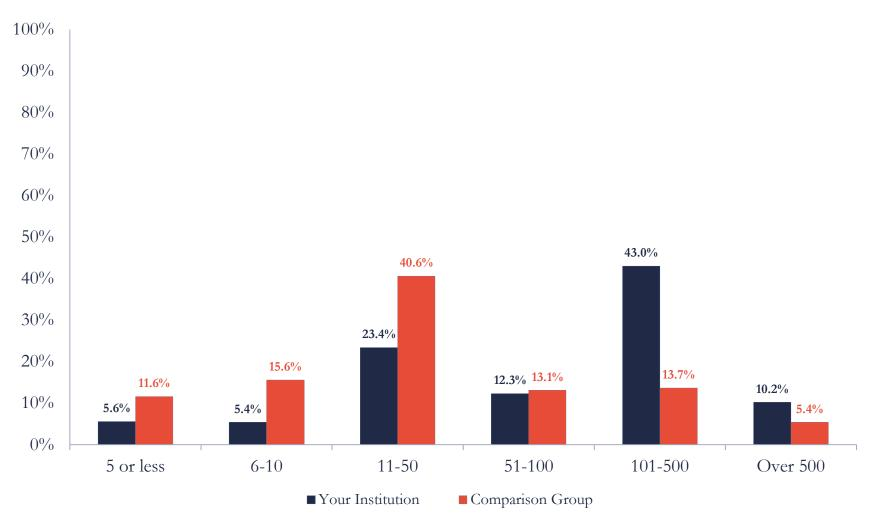
Race/Ethnicity





Demographics

How many miles is this college from your permanent home?



Return to contents



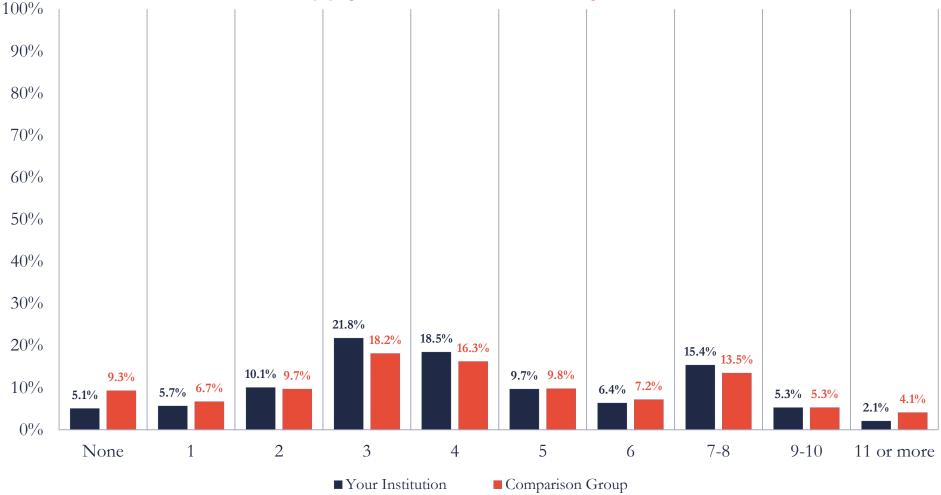
College Admissions Decisions

Many factors impact incoming students' college choice, including the benefits they see in attending college and considerations about which specific college to attend.



College Admissions Decisions

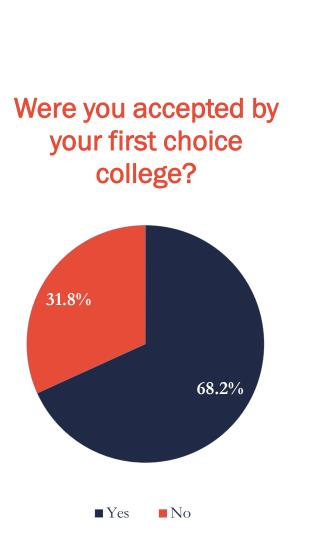
To how many colleges *other than this one* did you apply for admission this year?

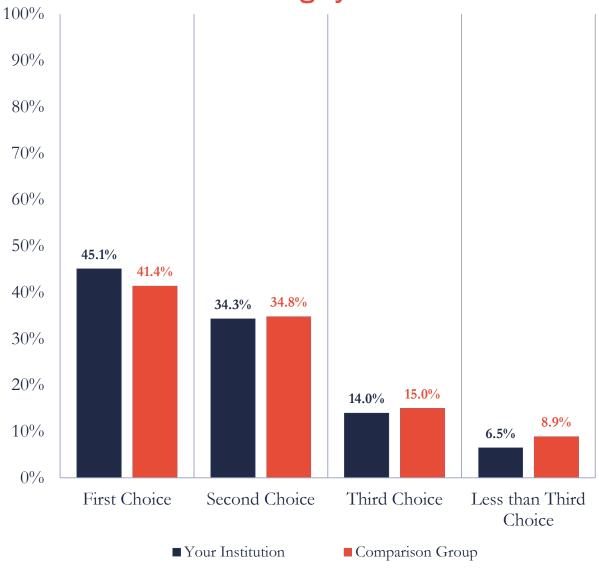




College Acceptance

Is this college your ...

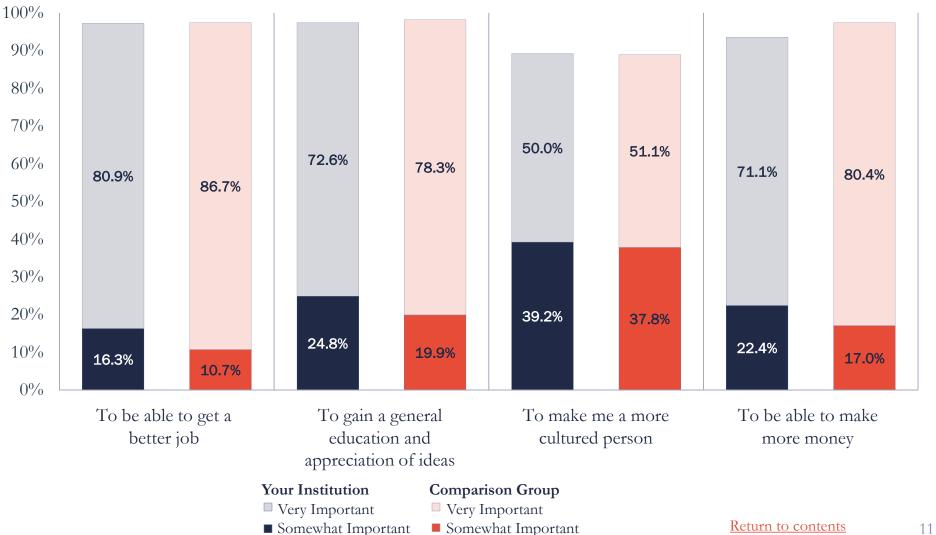




Return to contents

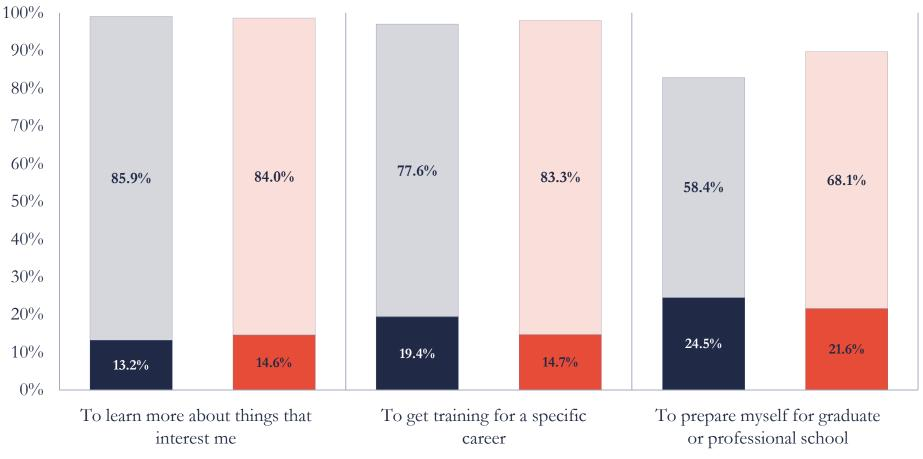


In deciding to *go to college*, how important to you was each of the following reasons?





In deciding to *go to college*, how important to you was each of the following reasons?



Comparison Group

Somewhat Important

Very Important

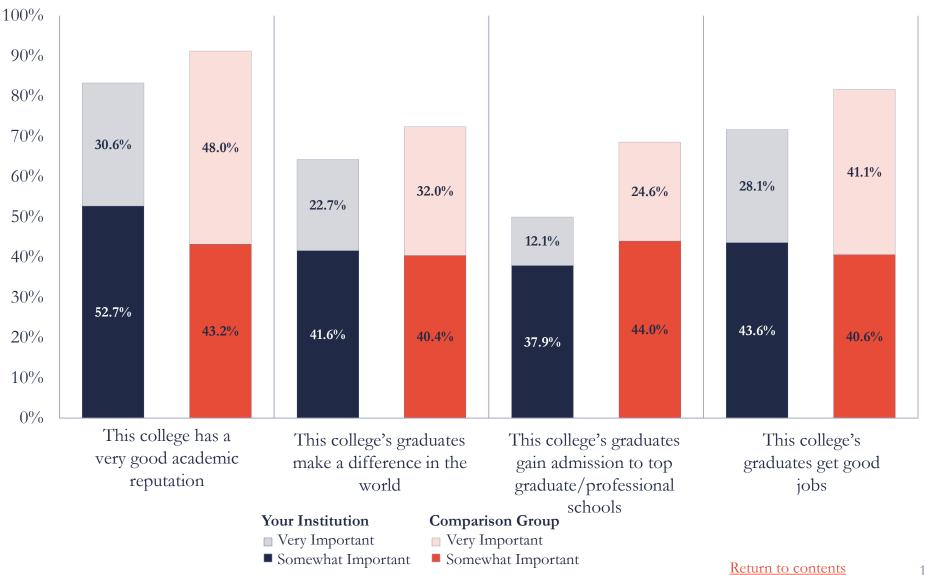
Your Institution

Very Important

Somewhat Important

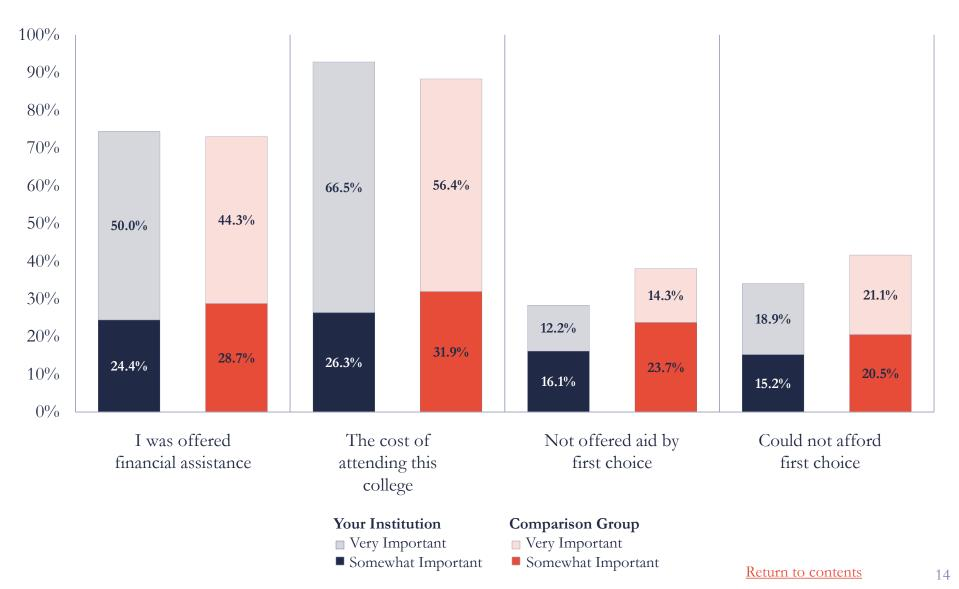


How important was each reason in your decision to attend *this college*?



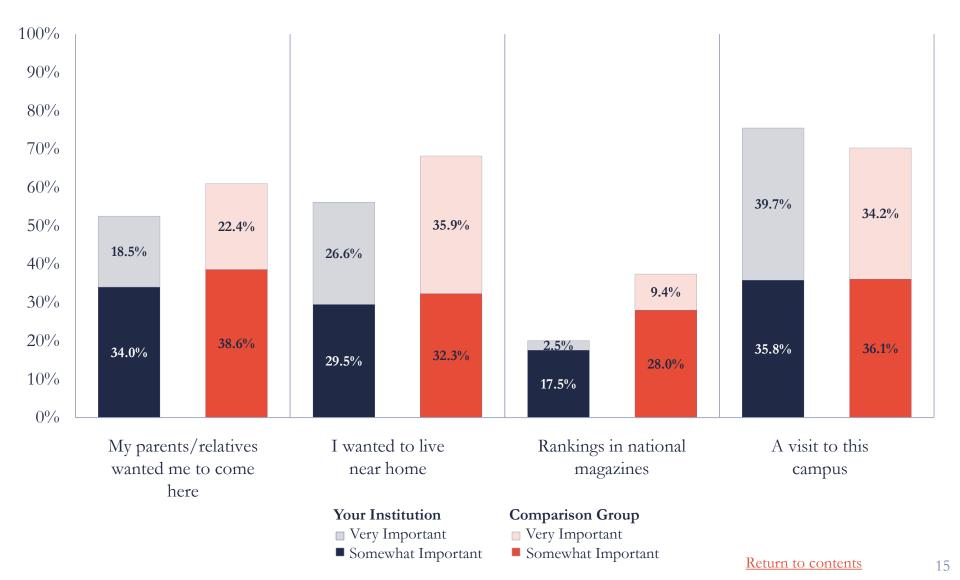


How important was each reason in your decision to attend *this college*?





How important was each reason in your decision to attend *this college*?





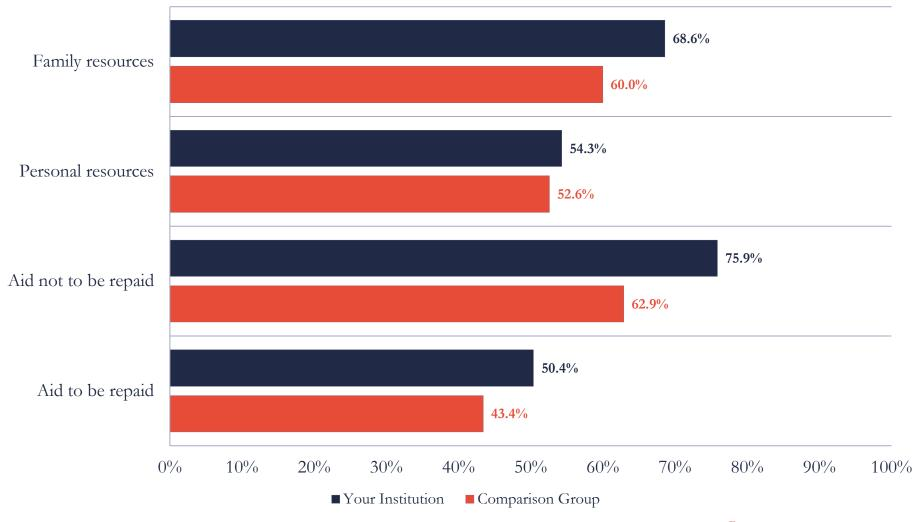
Financing College

Economic factors play an important role in students' decisions about college.





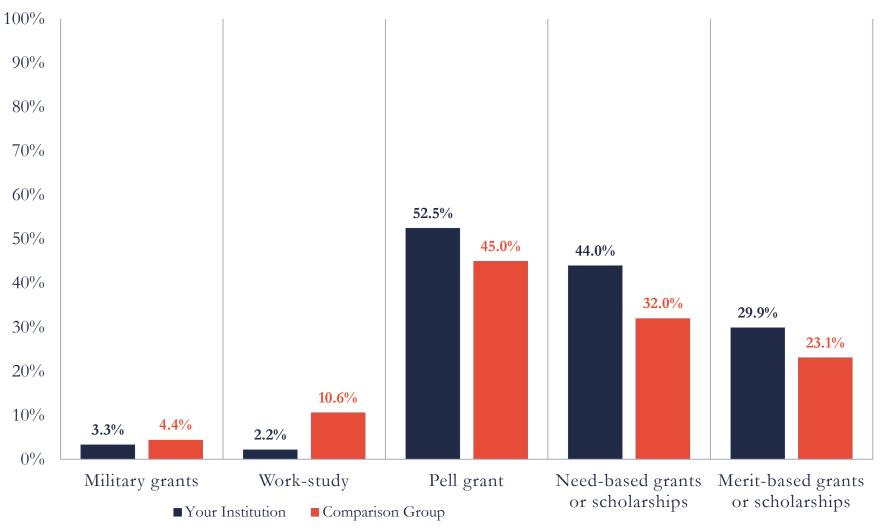
Financing College Students' first-year funding sources:





Financing College

Did you receive any of the following forms of financial aid?

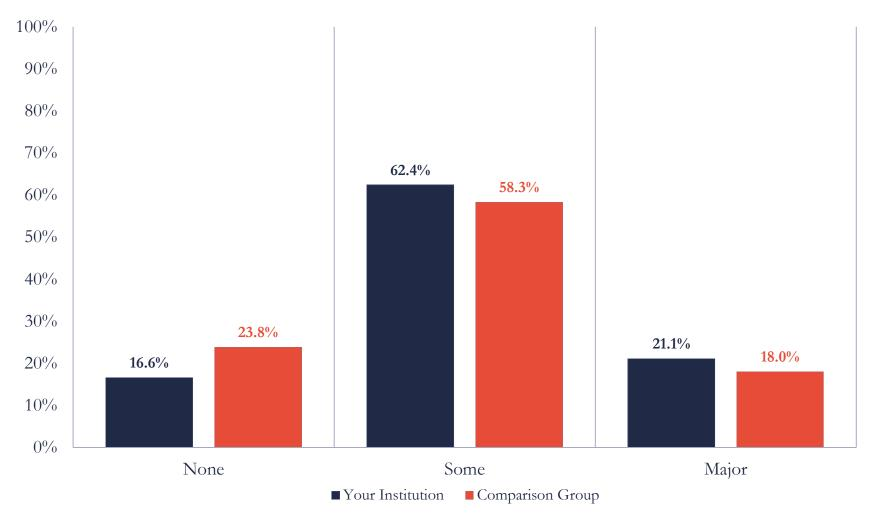


Return to contents



Financing College

Do you have any concern about your ability to finance your college education?





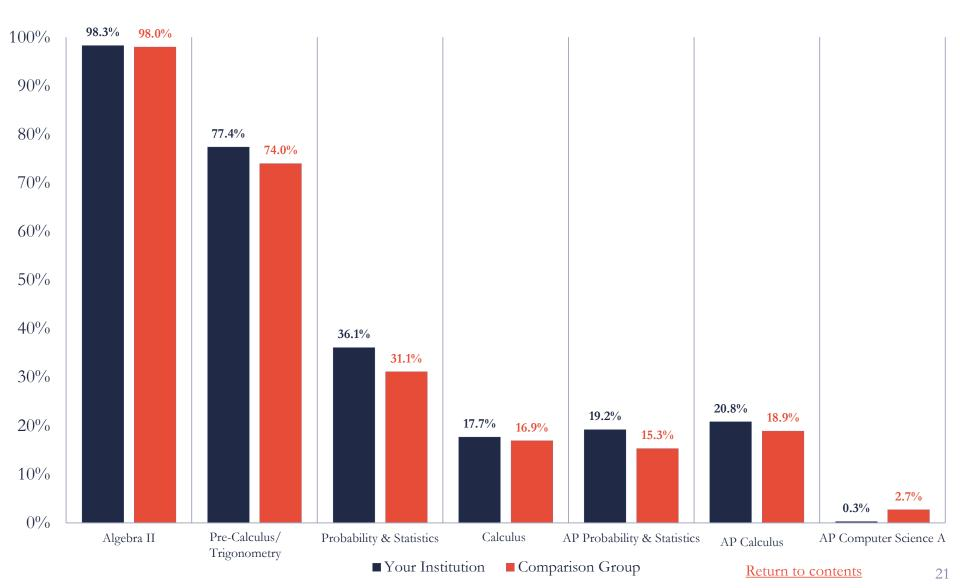
High School Experiences

Understanding students' established behaviors in high school helps foster skills, knowledge, and abilities in the curriculum and co-curriculum.



High School Experiences

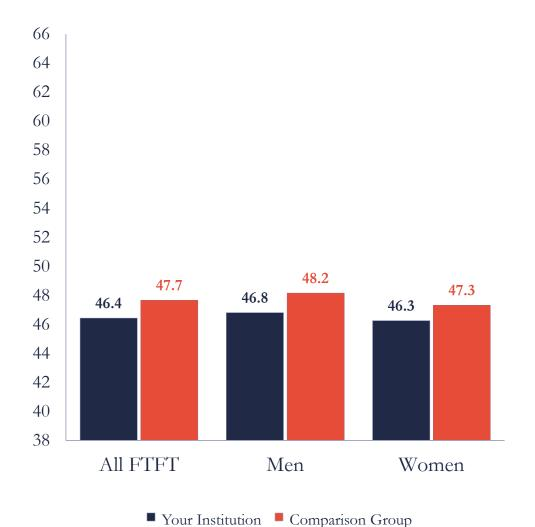
Please mark which of the following courses you have completed.





Habits of Mind

Habits of Mind is a unified measure of the behaviors and traits associated with academic success. These learning behaviors are seen as the foundation for lifelong learning.



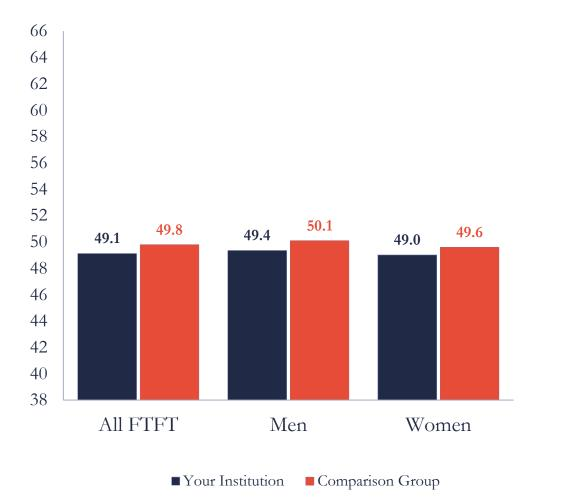
Construct Items

- Support your opinion with a logical argument
- Seek solutions to problems and explain them to others
- Seek alternative solutions to a problem
- Evaluate the quality or reliability of information you received
- Ask questions in class
- Take a risk because you felt you had more to gain
- Explore topics on your own, even though it was not required for a class
- Accept mistakes as part of the learning process
- Look up scientific research articles and resources
- Analyze multiple sources of information before coming to a conclusion
- Take on a challenge that scares you



Pluralistic Orientation

Pluralistic Orientation measures skills and dispositions appropriate for living and working in a diverse society.



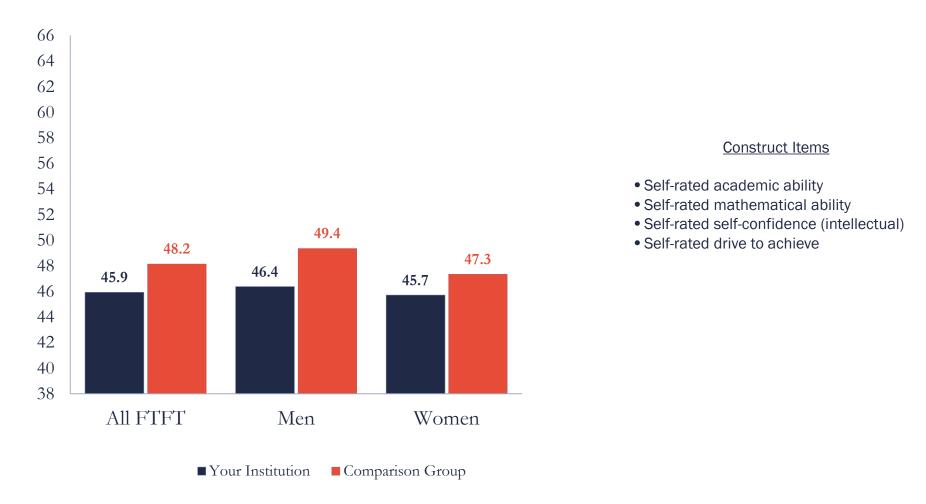
Construct Items

- Tolerance of others with different beliefs
- Ability to work cooperatively with diverse people
- Ability to discuss and negotiate controversial issues
- Openness to having my views challenged
- Ability to see the world from someone else's perspective



Academic Self-Concept

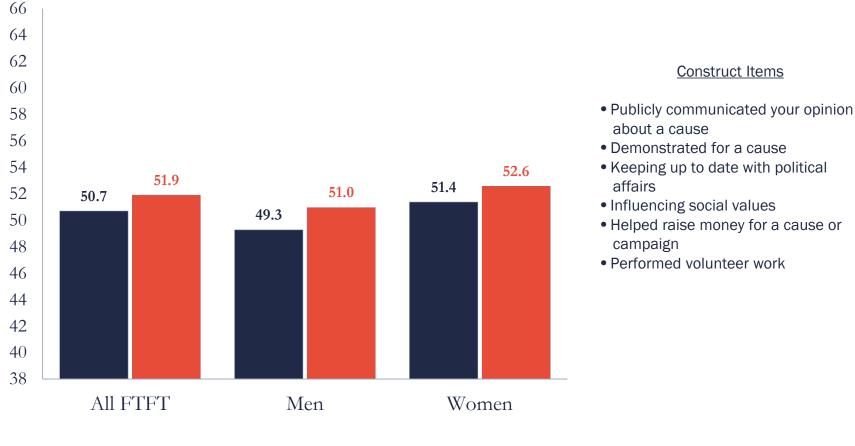
Self-awareness and confidence in academic environments help students learn by encouraging their intellectual inquiry. *Academic Self-Concept* is a unified measure of students' beliefs about their abilities and confidence in academic environments.





Civic Engagement

Engaged citizens are a critical element in the functioning of our democratic society. *Civic Engagement* measures the extent to which students are motivated and involved in civic, electoral and political activities.

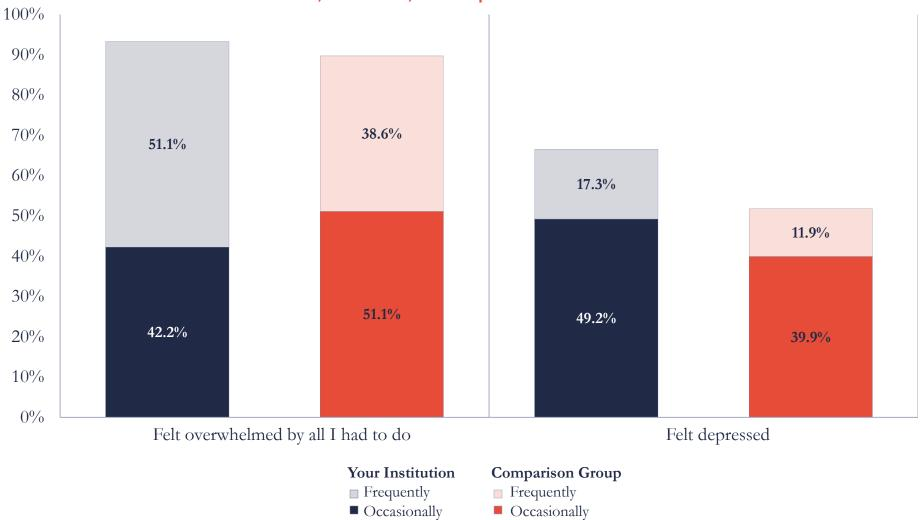


Vour Institution Comparison Group



Health and Wellness

Students' physical and emotional well-being can affect many important aspects of the student experience including academic performance and persistence. These items gauge student behaviors, attitudes, and experiences related to health and wellness.





College Preparation

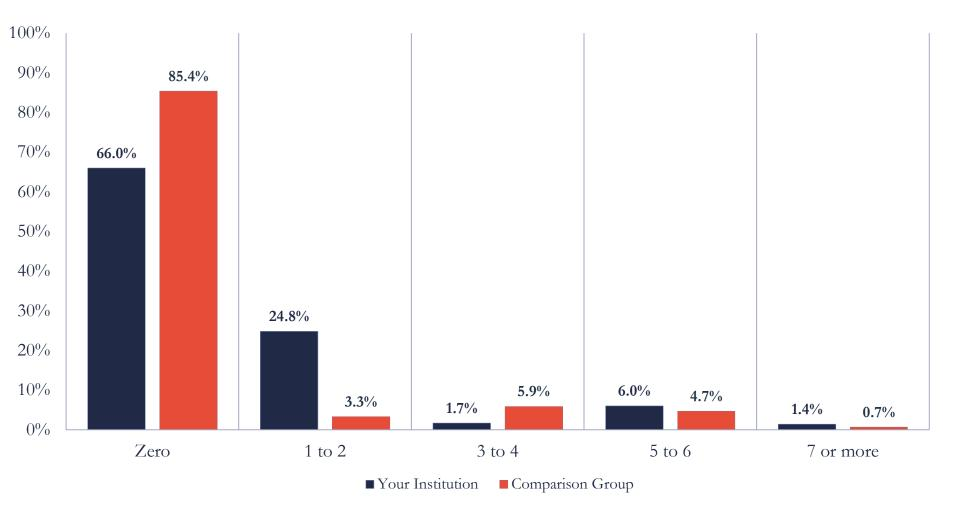
These items illustrate students' academic preparation.





Summer Bridge Program

How many weeks this summer did you participate in a bridge program at this institution?

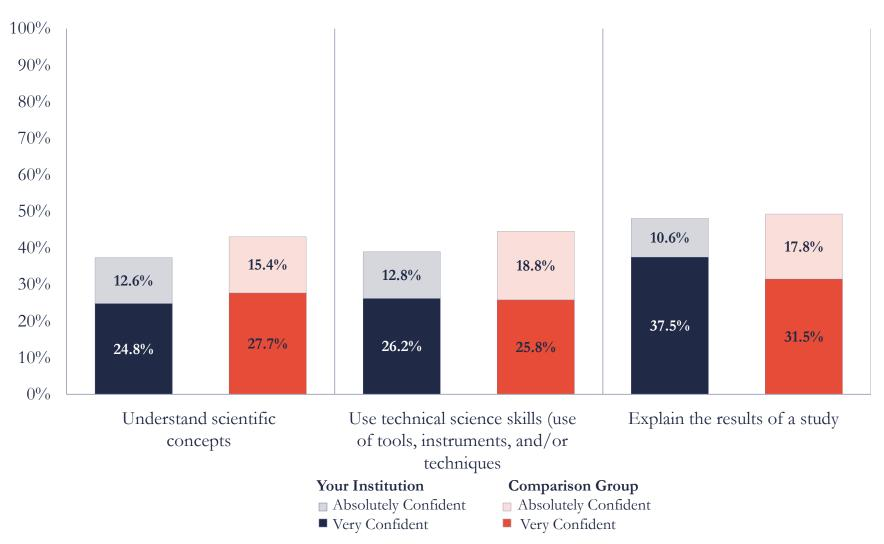


Return to contents



Science/Research Self-Efficacy

How confident are you that you can do the following?





Expectations for College: Major and Career

Understanding students' intended majors and career aspirations helps them plot an intentional and meaningful course of study.



Expectations: Major

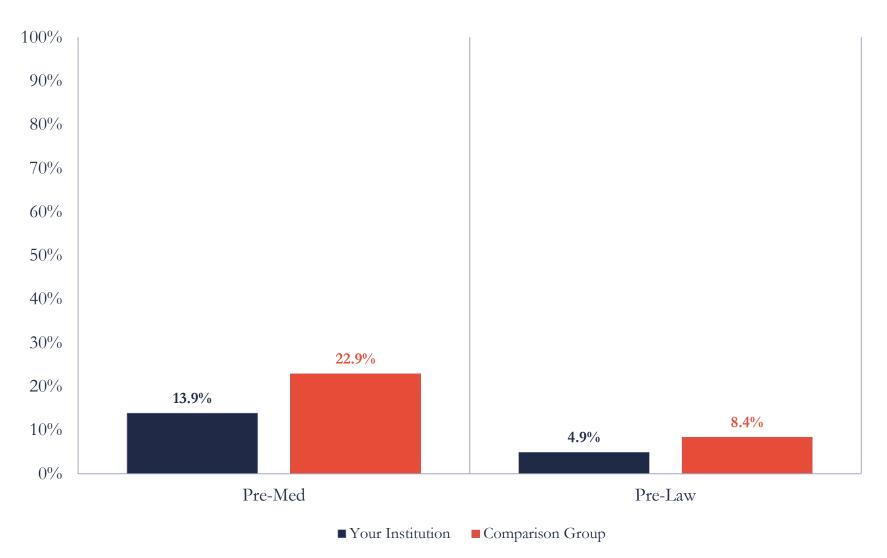
Please indicate your intended major.

	Your	Comp		Your	Comp
	<u>Inst</u>	<u>Group</u>		Inst	<u>Group</u>
Agriculture	0.4%	0.4%	Fine Arts	7.5%	6.1 %
Biological & Life Sciences	12.5%	10.0%	Mathematics or Computer Science	5.2%	5.5%
Business	12.5%	14.2%	Physical Science	4.6%	1.9%
Education	8.1%	4.9%	Social Science	15.8%	9.9%
Engineering	0.8%	6.7%	Justice and Security	0.6%	5.1%
English	0.8%	1.0%	Library Science	0.0%	0.0%
Health Professions	13.9%	17.5%	Other Non-technical	4.8%	2.2%
History or Political Science	0.8%	2.6%	Undecided	6.0%	8.2%
Arts & Humanities	5.6%	3.5%			



Expectations: Major

Do you consider yourself Pre-Med or Pre-Law?





Expectations: Career

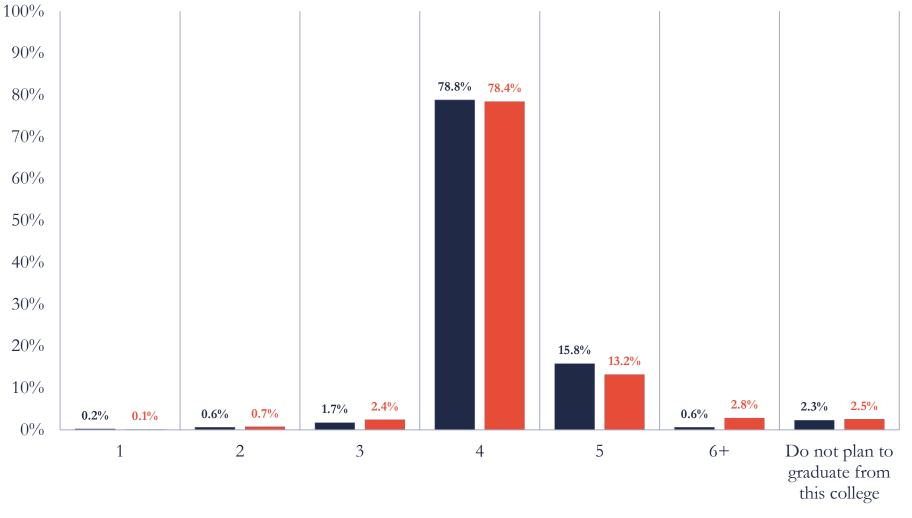
Please indicate your intended career.

	Your <u>Inst</u>	Comp <u>Group</u>		Your <u>Inst</u>	Comp <u>Group</u>
Agriculture/Natural Resources	2.2%	0.9%	Health Professional	13.9%	11.0%
Artist	9.7%	9.3%	Homemaker/Stay-at-Home Parent	0.0%	0.4%
Business	13.2%	12.3%	Information Technology Professional	1.5%	3.7%
Business (Admin Assistant)	0.2%	0.4%	Lawyer	1.5%	2.8%
Clergy	0.2%	0.7%	Military	0.7%	1.3%
College Faculty	0.9%	0.2%	Nurse	1.8%	6.5%
Communications	2.9%	2.4%	Research Scientist	6.6%	2.4%
Doctor (MD or DDS)	4.6%	7.4%	Service Industry	0.2%	0.4%
Education (elementary/secondary)	12.1%	6.8%	Skilled worker	0.4%	3.4%
Engineer	0.2%	4.1%	Social/Non-Profit Services	0.7%	0.5%
Government	2.4%	4.4%	Other	11.2%	10.1%



Expectations: Time-to-Degree

How many years do you expect it will take you to graduate from this college?

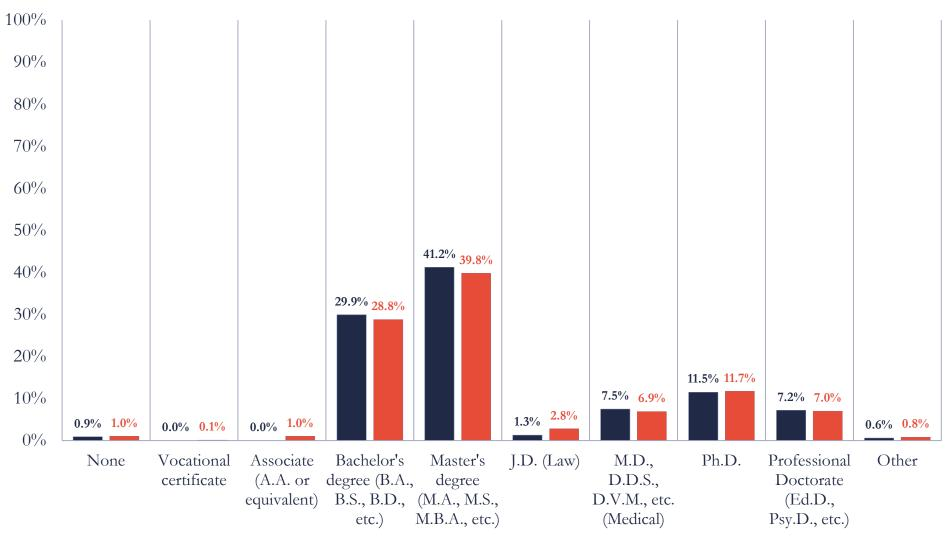


■ Your Institution ■ Comparison Group



Expectations: Degree Aspirations

What is the highest academic degree that you intend to attain?



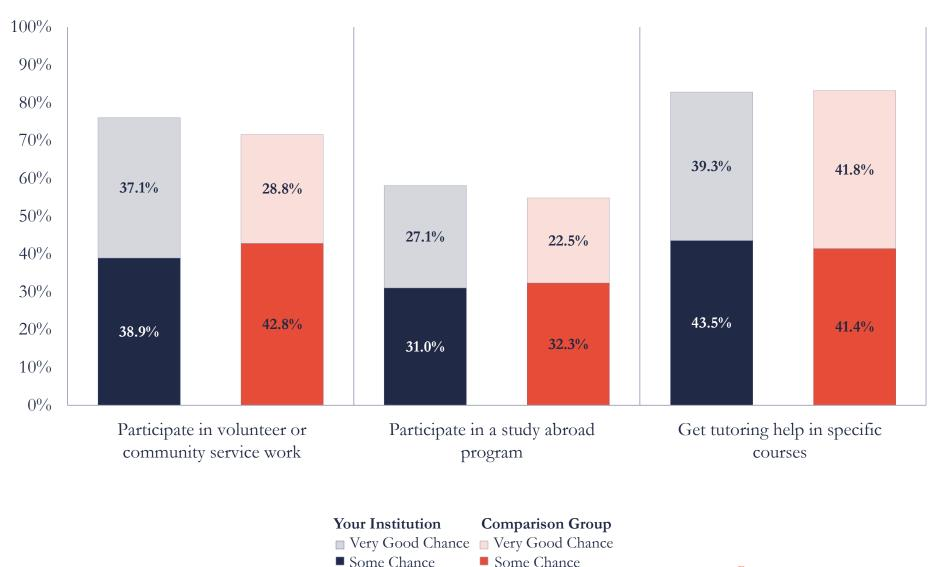
■ Your Institution ■ Comparison Group



Understanding students' expectations helps provide opportunities for students to grow intellectually, interpersonally, and affectively.

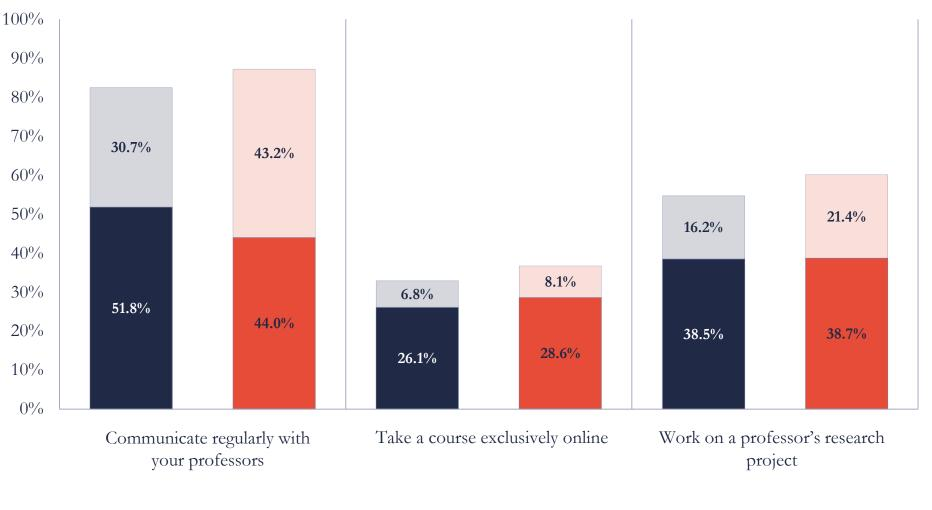


What is your best guess as to the chances that you will:





What is your best guess as to the chances that you will:



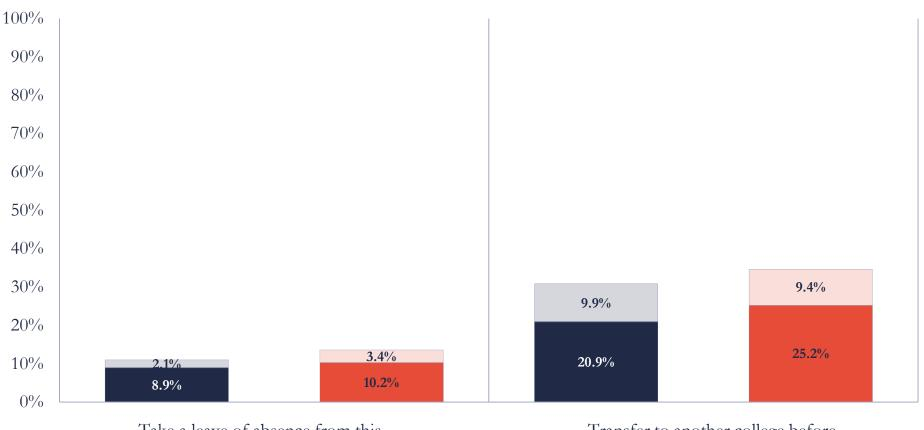
Return to contents

Comparison Group

Some Chance




What is your best guess as to the chances that you will:



Take a leave of absence from this college temporarily

Transfer to another college before graduating





The more you get to know your students, the better you can understand their needs.

For more information about HERI/CIRP Surveys

The Freshman Survey Your First College Year Survey Diverse Learning Environments Survey College Senior Survey The Faculty Survey

> Please contact: heri@ucla.edu (310) 825-1925 www.heri.ucla.edu